





Health Accord for Newfoundland & Labrador

> A 10-year health transformation

6 Health Myths in Newfoundland and Labrador

- Myth: We are the healthiest people in Canada.
- Myth: Health spending is more important than social spending.
- Myth: We need a doctor in every community and a full-service hospital in every region.
 - Myth: Care for seniors is well resourced.
 - Myth: Many tests and a drug for every ailment mean better care.
 - Myth: Digital solutions are not very helpful in patient care.







Vision for Health Accord NL

- 1. Increase awareness of and interventions in the social factors that influence health (social determinants of health)
- and hospital-based services

Public engagement is a priority in shaping the agenda Six strategies are intended to implement that agenda



2. Balance community-based (primary health care, elder care, social care)





Six facts and six strategies for a 10-year health accord





Worst life expectancy, highest death rates for cancer, cardiac disease and stroke, and highest rate of chronic disease in Canada

Health Accord for Newfoundland & Labrador

- people in NL have shorter lives
- people in NL are more likely to die from cancer, heart disease and stroke
- more seniors in NL live with chronic disease

Compared to Canada:

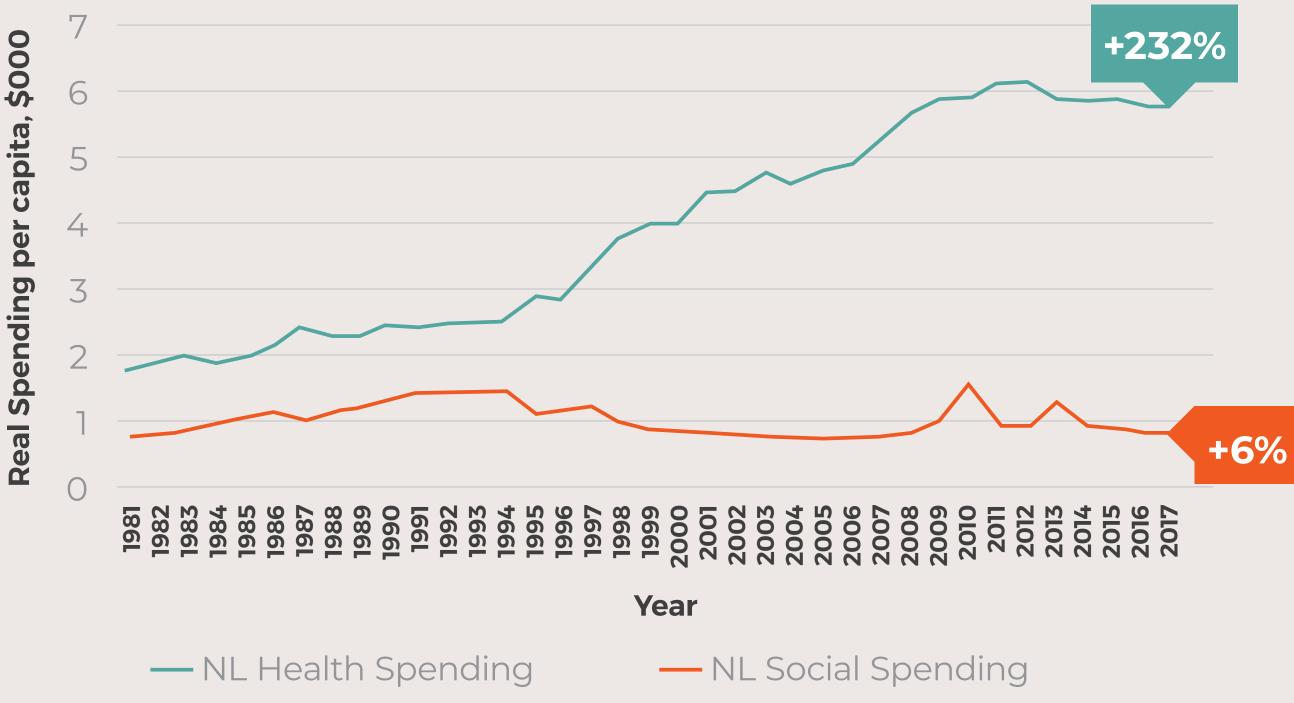




Since 1981, only 6% increase in social spending but 232% increase in health spending



Since 1981:



 the amount of money that NL has put into social spending has not really changed the amount of money that NL has put into health care spending has gone up 232%

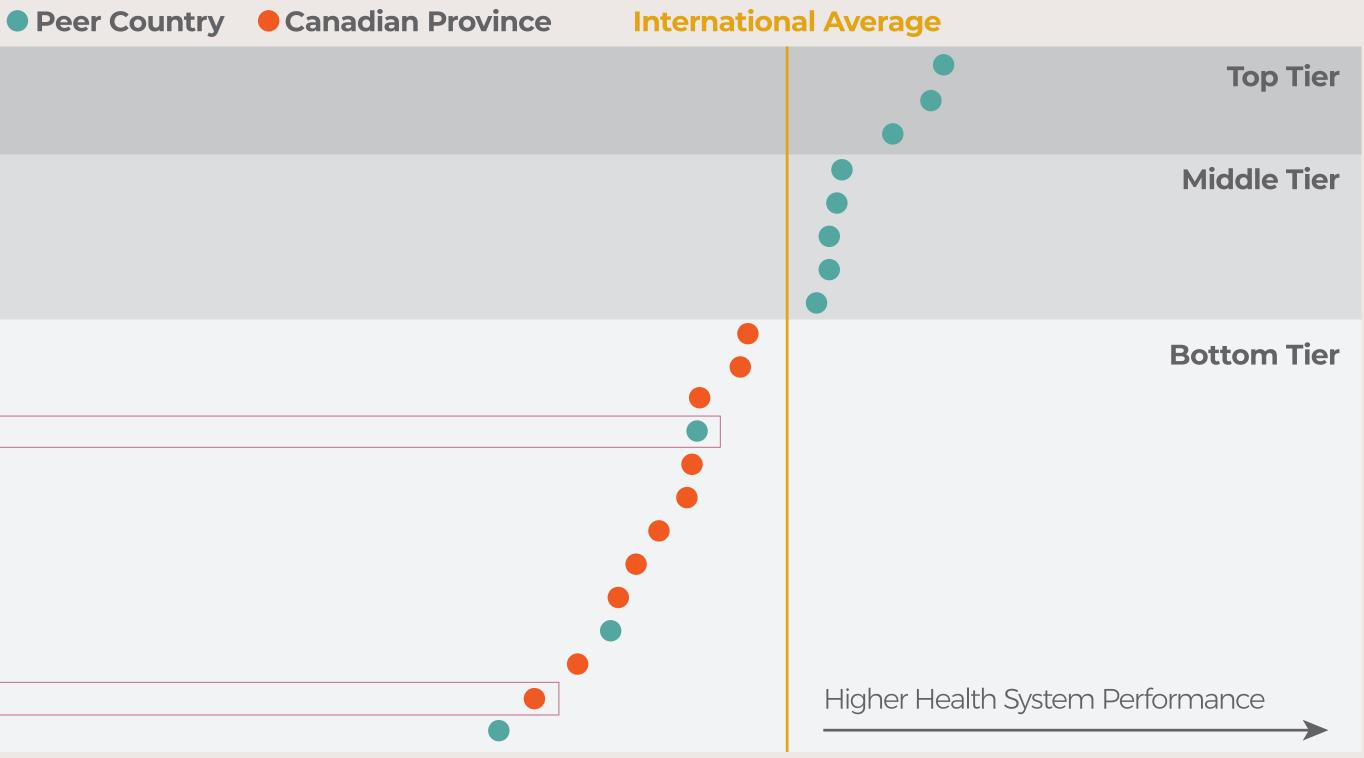
Worst health system performance across all Canadian provinces



• NL has the worst health system performance in Canada

Australia United Kingdom Netherlands Norway Switzerland New Zealand Sweden Germany Alberta British Columbia Ontario Canada Quebec Saskatchewan Manitoba Nova Scotia P.E.I France New Brunswick Newfoundland & Labrador United States

Canada has among the worst health performance in peer countries



Highest per capita spending on health care in Canada.

> NL provides the worst value for spending in health care

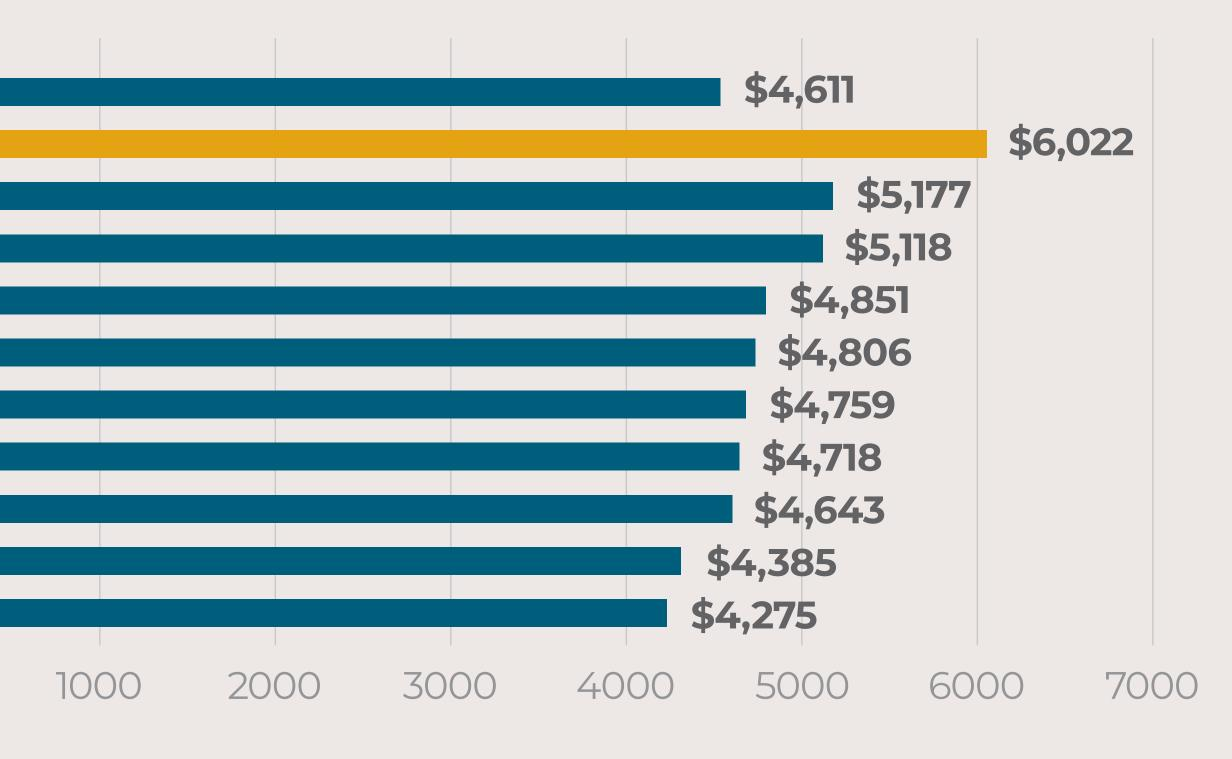


Canada* NL PE AB NS SK MB NB QC ON BC 0

* Average

Source: CIHI

NL spends more per person on health care than any other province in Canada



Dollars per capita





Highest per capita spending on health care in Canada.

> NL provides the worst value for spending in health care



• NL spends more per person on health care than any other province in Canada

 Newfoundlanders and Labradorians are the unhealthiest people in Canada

• The money we are spending is not working for us as well as it should



Demography of the population has radically changed to a low proportion of children, a high proportion of seniors, and departure from rural areas



NL Population 1971

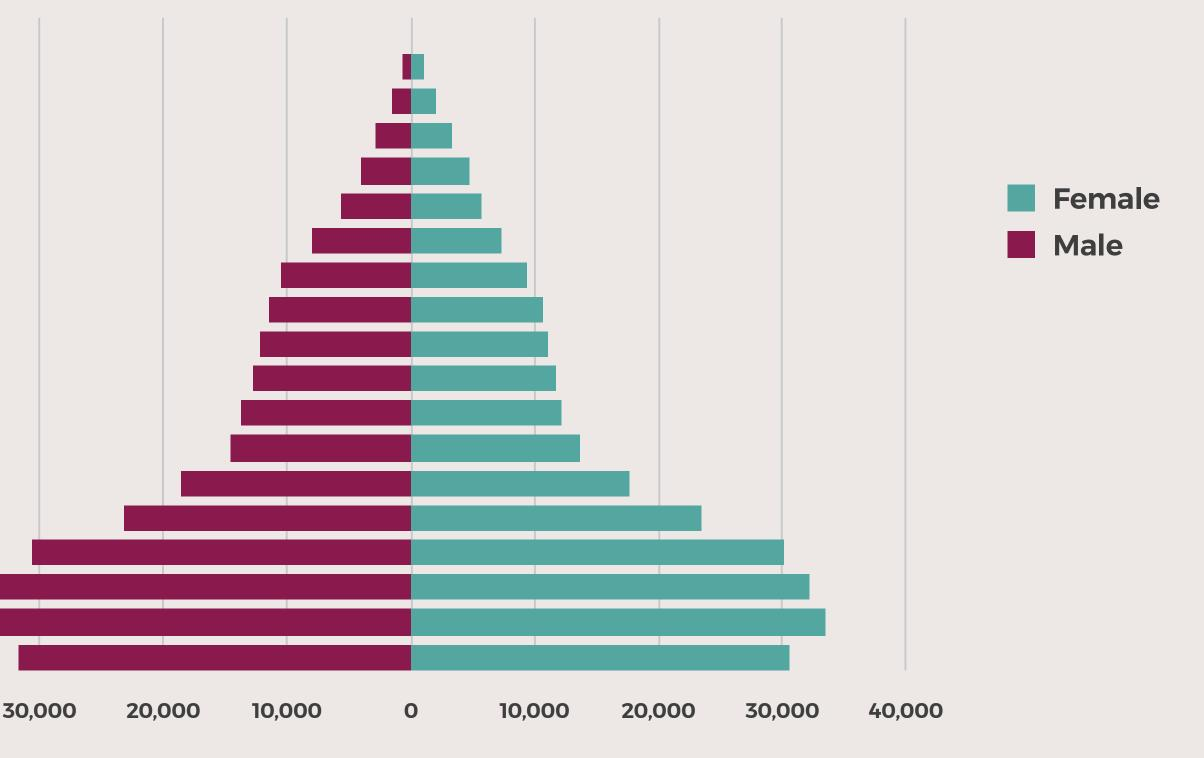
85-89 80-84 75-79 70-74 (years) 65-69 60-64 55-59 50-54 Group 45-49 40-44 35-39 Age 30-34 25-29 20-24 15-19 10-14 5-9 0-4

90+

40,000



50 years ago we had nearly 200,000 children and 32,000 people over the age of 65



Population



Demography of the population has radically changed to a low proportion of children, a high proportion of seniors, and departure from rural areas



NL Population 2020

85-89 80-84 75-79 70-74 65-69 60-64 55-59 50-54 45-49 40-44 35-39 30-34 25-29 20-24 15-19 10-14 5-9 0-4

(years)

Group

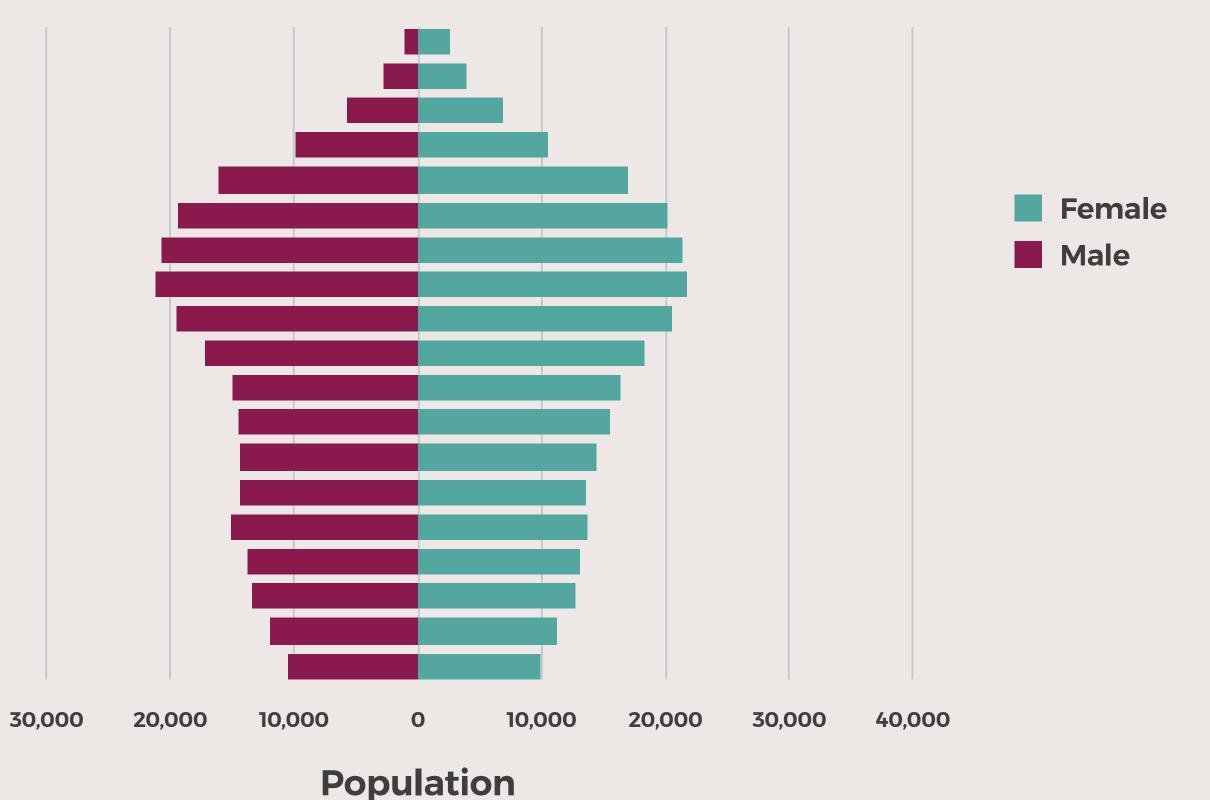
Age

90+

40,000



Now we have only 70,000 children and 118,000 people over the age of 65





Demography of the population has radically changed to a low proportion of children, a high proportion of seniors, and departure from rural areas



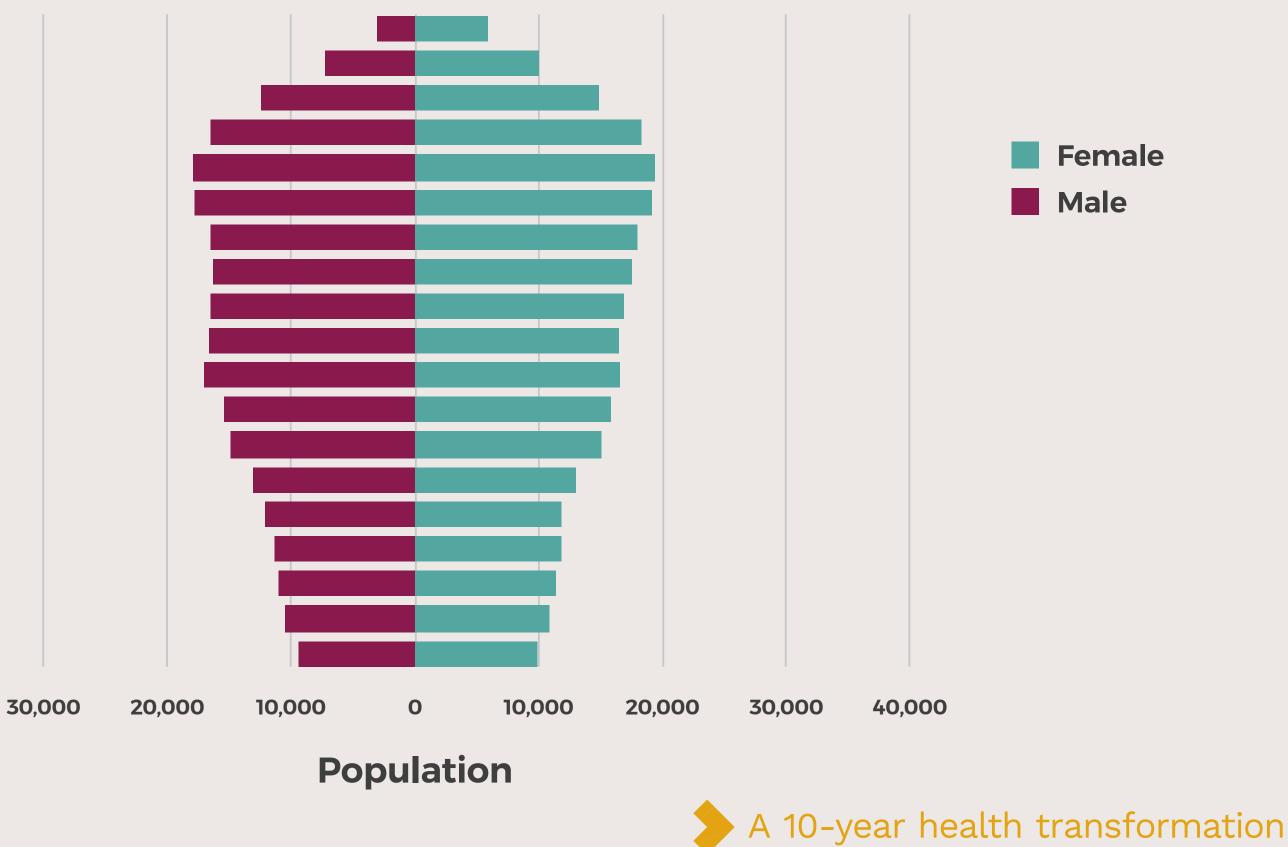
NL Population 2040

90+ 85-89 80-84 75-79 70-74 (years) 65-69 60-64 55-59 50-54 Group 45-49 40-44 35-39 Age 30-34 25-29 20-24 15-19 10-14 5-9 0-4

Health Accord for Newfoundland & Labrador

40,000

In 20 years, it is projected that this demographic change towards less children and more seniors





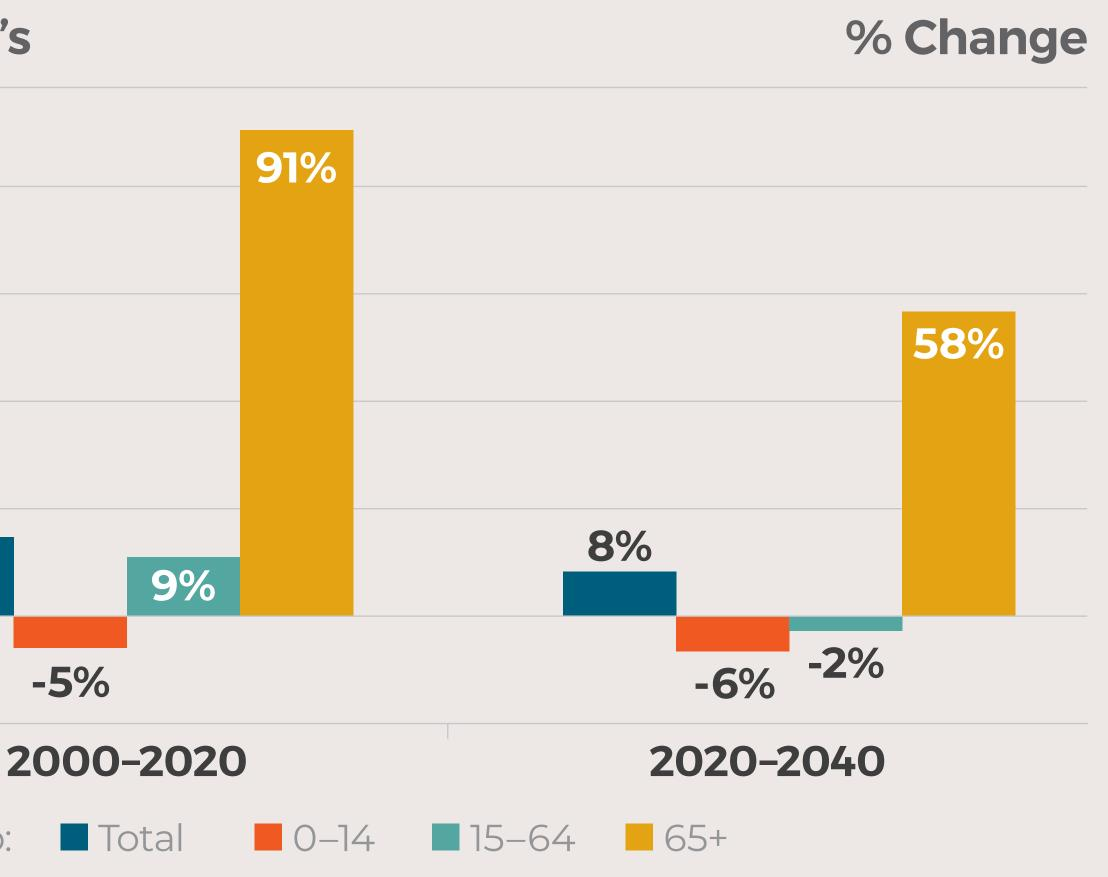
5 Demography of the population has radically changed to a low proportion of children, a high proportion of seniors, and departure from rural areas



there are fewer people living in rural communities and more people in urban centres

St. John'	
	100%
	80%
	60%
	40%
	20%
15%	0%
	-20%
Age Group:	

Source: Finance Gov NL





Demography of the population has radically changed to a low proportion of children, a high proportion of seniors, and departure from rural areas

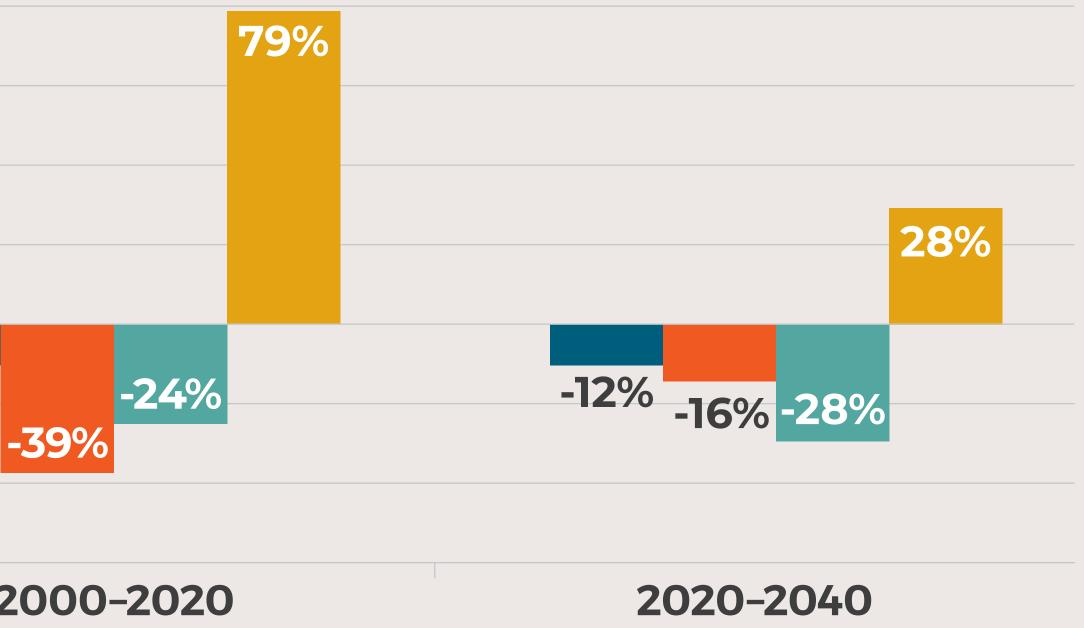
there are fewer people living in rural communities and more people in urban centres

Island (excluding St. John's) 80% 79% 60% 40% 20% 0% -12% -24% -20% -39% -40% -60% 2000-2020 Age Group:



Source: Finance Gov NL

% Change







Demography of the population has radically changed to a low proportion of children, a high proportion of seniors, and departure from rural areas



	Labrador
180%	
160%	
140%	
120%	
100%	
80%	
60%	
40%	
20%	
0%	
-20%	-4%
-40%	
	2

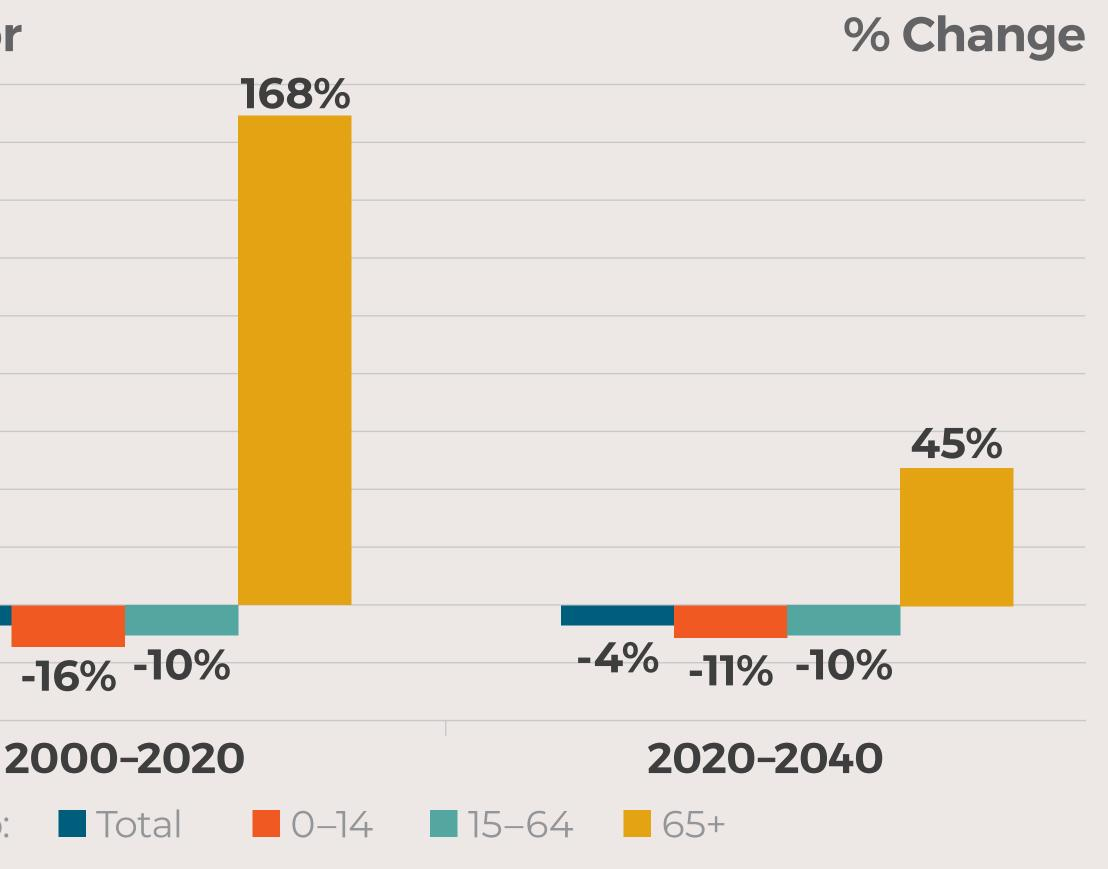
					 		 			 	 	 	 	_
														_
	_													
														Ī
-4%	1	(7											
-4%				4	4	1								-
	r			1										

Age Group:



Source: Finance Gov NL

In Labrador, there has been a large increase in the number of seniors and this will continue





50-year-old institutionbased system with an imbalance between communitybased services and hospital services





Community care includes primary care, elder care, social care, public health



COMMITTEES

Digital technology



Quality health care



Aging population





Social determinants of health





+

Hospital services

Indigenous Advisory Group Community Sector Circle Key Informant Groups Engagement Group

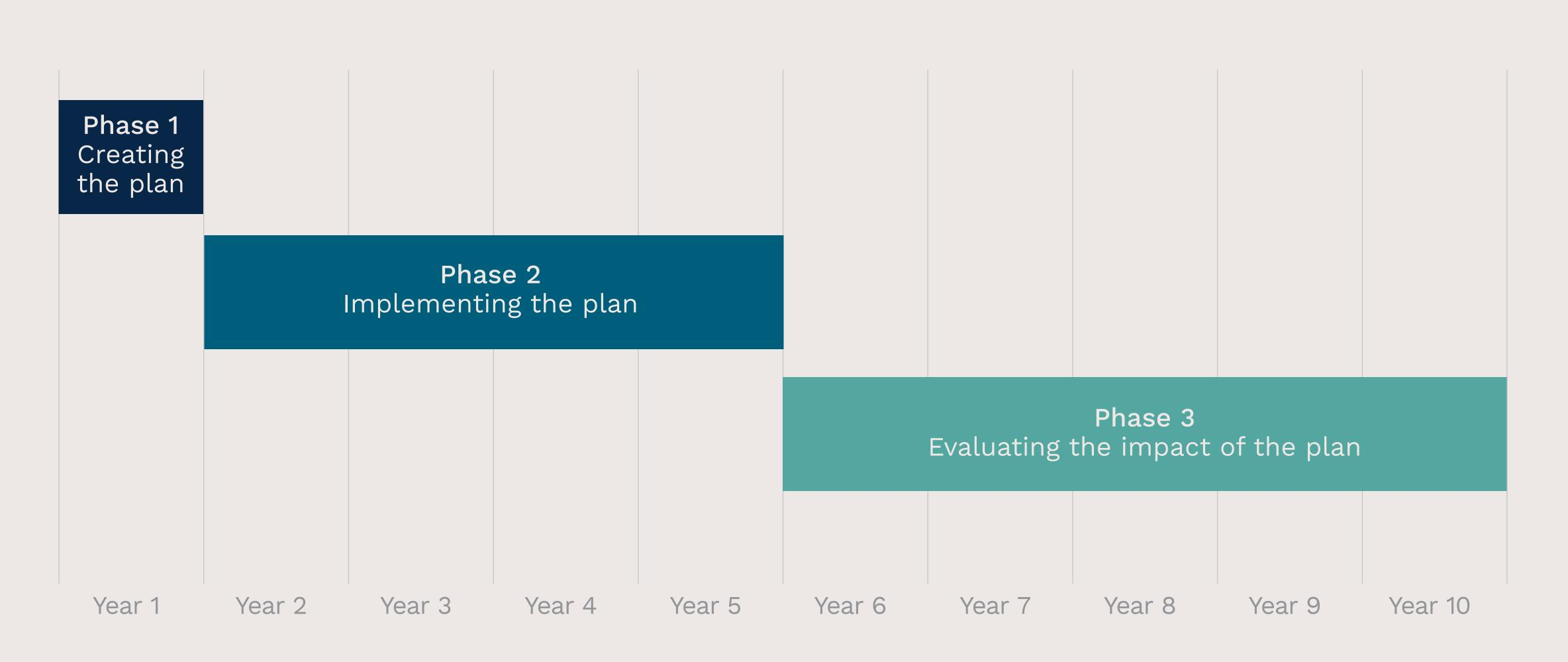


Objective: Use evidence, strategies and public engagement to create a 10-Year Health Accord that will improve health in Newfoundland and Labrador











Timelines



Your health. Your province. Your say.

- How can we become healthier?
- How can we make healthier decisions?
- How can we change the path we are on?
- How can we reimagine the way to better health and health care in your community?
- Ask more questions at www.healthaccordnl.ca or email info@healthaccordnl.ca











Health Accord for Newfoundland & Labrador

> A 10-year health transformation